




# HOW TO WINTERIZE YOUR HEATPUMP/ CHILLER







Turn off all power in the breaker box located at the pool equipment.



### STEP 2

Identify if pool equipment is above or below pool. If below, turn red or blue shut off valves.



### STEP 3

Using large channel locks, unscrew unions.



To winterize a typical pool/spa equipment set, follow the winterizing steps.

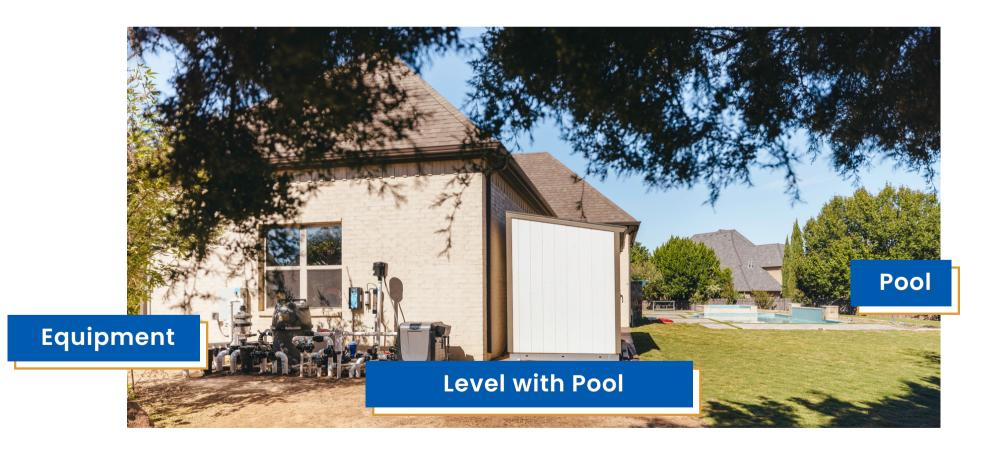
\*Please note that this step by step tutorial covers the majority of our equipment, but not all. Please adapt and if you still have issues submit an online winterizing service request.

Turn off all breakers at pool equipment.






Identify if your pool equipment is below or above your pool's water level.







If your pool equipment is below your pool's water level turn all LARGE red ball valves off before removing any drain plugs from your equipment.







Using large channel locks, unscrew unions.









MILLERPOOLS.COM

